

# **SOT-23 Plastic-Encapsulate Transistors**

#### **Features**

- Complementary to MMBT2907A
- 300mW; Power Dissipation of 300mW
- High Stability and High Reliability

#### **Mechanical Data**

- SOT-23 Small Outline Plastic Package
- Epoxy UL: 94V-0
- Mounting Position: Any





Marking: 1P

SOT-23

**Pin definition** 



2. EMITTER 3. COLLECTOR

1. BASE

Maximum Ratings & Electrical Characteristics(TA=25°C unless otherwise noted)				
Parameter	Symbol	Value	Unit	
Collector-Base Voltage	V <sub>CBO</sub>	75	V	
Collector-Emitter Voltage	V <sub>CEO</sub>	40	V	
Emitter -Base Voltage	V <sub>EBO</sub>	6	V	
Collector Current-Continuous	Ι <sub>C</sub>	600	mA	
Collector Power Dissipation	Pc	300	mW	
Junction Temperature	TJ	150	°C	
Storage Temperature	T <sub>stg</sub>	-55-+150	°C	
Thermal resistance From junction to ambient	$R_{\theta JA}$	417	°C/W	



Electrical Specifications(TA=25°C unless otherwise noted)						
Parameter	Symbol	Test Conditions	Limits		L lucit	
Parameter	Symbol	Test Conditions	Min	Max	Unit	
Collector-basebreakdown voltage	V(BR)CBO	IC=10uA, IE=0	75		V	
Collector-emitterbreakdown voltage	V(BR)CEO	IC=10mA, IB=0	40		V	
Emitter-basebreakdown voltage	V(BR)EBO	IE=10uA, IC=0	6		V	
Collector cut-off current	ICEX	VCE=30V, VEB(off)=3V		10	nA	
Collector cut-off current	ICBO	VCB=60V, IE=0		10	nA	
Emitter cut-off current	IEBO	VEB=3V, IC=0		100	nA	
	hFE(1)	VCE=10V, IC=150mA	100	300		
DC current gain	hFE(2)	VCE=10V, IC=0.1mA	40			
	hFE(3)	VCE=10V, IC=500mA	42			
Collector-emittersaturation voltage	VCE(sat)1	IC=500mA, IB=50mA		1.00	V	
	VCE(sat)2	IC=150mA, IB=15mA		0.30	V	
Base -emittersaturation voltage	VBE(sat)1	IC=500mA, IB=50mA		2.00	V	
	VBE(sat)2	IC=150mA, IB=15mA		1.20	V	
Transition frequency	fT	VCE=20V, IC=20mA,f=100MHz	300		MHz	
Delay time	td	VCC=30V, VBE(off)=-0.5V,		10	nS	
Rise time	tr	IC=150mA, IB1=15mA		25	nS	
Storage time	ts	VCC=30V,		225	nS	
Fall time	tf	IC=150mA, IB1=IB2=15mA		60	nS	

\*Pulse test: pulse width  $\leq$  300us, duty cycle  $\leq$ 2.0%.

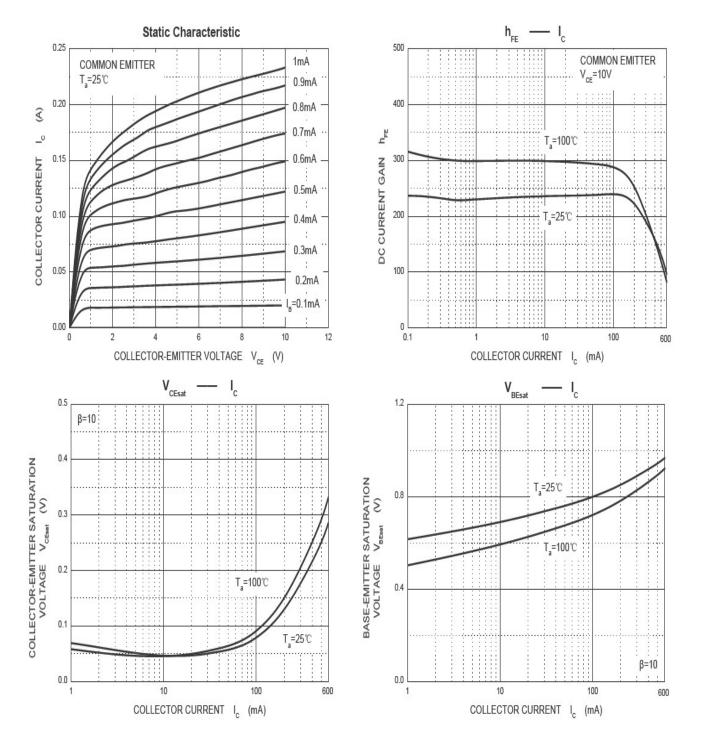
Classisication OF hFE(1)						
HFE	100-300					
RANK	L	н				
RANGE	100-200	200-300				



**MMBT2222A** GOOD-ARK Electronics

#### **Ratings and Characteristics Curves**

 $(TA = 25^{\circ}C \text{ unless otherwise noted})$ 

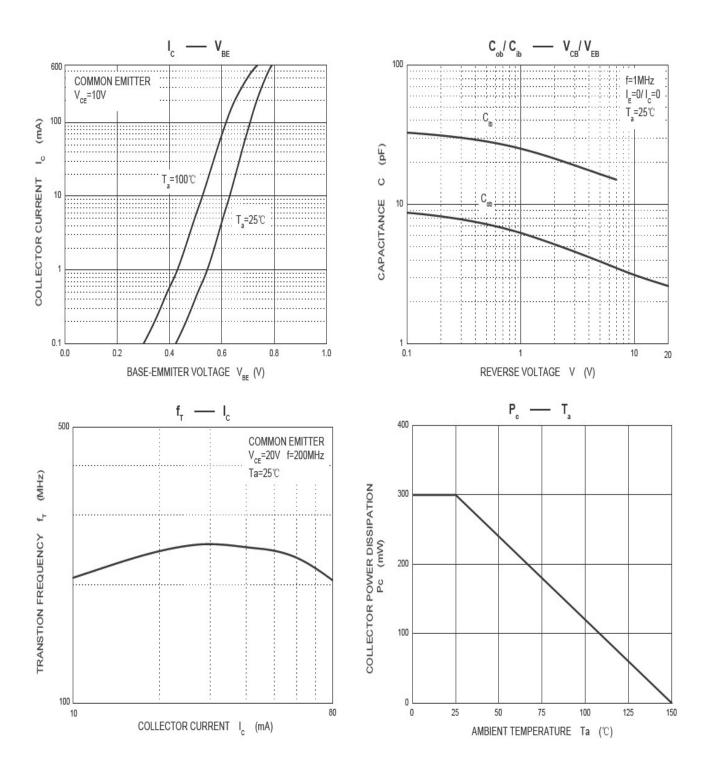




**MMBT2222A** GOOD-ARK Electronics

## **Ratings and Characteristics Curves**

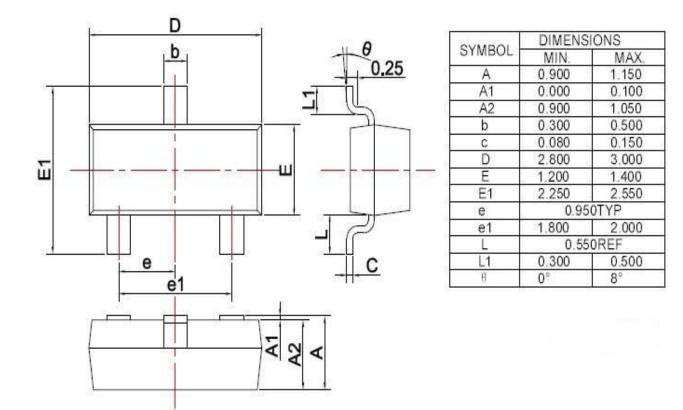
(TA = 25°C unless otherwise noted)





## Package Outline Dimensions

millimeters



## **Revision History**

Document Version	Date of release	Description of changes
Rev.A	2017.06.13	First issue



#### **Disclaimers**

These materials are intended as a reference to assist our customers in the selection of the Suzhou Good-Ark product best suited to the customer's application; they do not convey any license under any intellectual property rights, or any other rights, belonging to Suzhou Good-Ark Electronics Co., Ltd.or a third party.

Suzhou Good-Ark Electronics Co., Ltd. assumes no responsibility for any damage, or infringement of any third-party's rights, originating in the use of any product data, diagrams, charts, programs, algorithms, or circuit application examples contained in these materials.

All information contained in these materials, including product data, diagrams, charts, programs and algorithms represents information on products at the time of publication of these materials, and are subject to change by Suzhou Good-Ark Electronics Co., Ltd. without notice due to product improvements or other reasons. It is therefore recommended that customers contact Suzhou Good-Ark Electronics Co., Ltd. or an authorized Suzhou Good-Ark Electronics Co., Ltd. for the latest product information before purchasing a product listed herein. The information described here may contain technical inaccuracies or typographical errors. Suzhou Good-Ark Electronics Co., Ltd. assumes no responsibility for any damage, liability, or other loss rising from these inaccuracies or errors. Please also pay attention to information published by Suzhou Good-Ark Electronics Co., Ltd. by various means, including our website home page. (http://www.goodark.com)

When using any or all of the information contained in these materials, including product data, diagrams, charts, programs, and algorithms, Please be sure to evaluate all information as a total system before making a final decision on the applicability of the information and products. Suzhou Good-Ark Electronics Co., Ltd. assumes no responsibility for any damage, liability or other loss resulting from the information contained herein.

The prior written approval of Suzhou Good-Ark Electronics Co., Ltd. is necessary to reprint or reproduce in whole or in part these materials.

Please contact Suzhou Good-Ark Electronics Co., Ltd. or an authorized distributor for further details on these materials or the products contained herein.